CITY OF TAMPA



Bob Buckhorn, Mayor

CONTRACT ADMINISTRATION DEPARTMENT

ADDENDUM NO. 1

DATE: June 26, 2015

Contract 14-C-00042; Melrose Pump Station Rehabilitation

Bidders on the above referenced project are hereby notified that the following addendum is made to the Contract Documents. BIDS TO BE SUBMITTED SHALL CONFORM TO THIS NOTICE.

Item 1: The Bid Date is hereby changed to July 7, 2015

Item 2: Replace Plan sheets 3, 4, 7, 8, and 19 with the revised sheets attached.

Item 3: The Pre-Bid Conference Sign-In Sheet is attached.

All other provisions of the Contract Documents and Specifications not in conflict with this Addendum shall remain in full force and effect. Questions are to be e-mailed to Contract Administration@tampagov.net.

Jim Greiner, P.E.
Contract Management Supervisor

Jim Greiner

- D-2. THE CONSTRUCTION SITE SHALL BE MAINTAINED IN AS NEAT AND ORDERLY CONDITION AS POSSIBLE DURING CONSTRUCTION OPERATIONS. SITE SHALL BE SECURED WITH TEMPORARY FENCING AND STRUCTURES DURING HOURS WHEN CONTRACTOR IS NOT PRESENT TO ENSURE SAFETY OF CITY EMPLOYEES AND THE PUBLIC.
- D-3. CONTRACTOR SHALL RESTORE ALL LANDSCAPING, SODDING, SPRINKLER SYSTEM PIPING AND PAVEMENT THAT MAY HAVE BEEN DAMAGED DURING CONSTRUCTION TO ITS ORIGINAL CONDITION OR BETTER. CONTRACTOR SHALL SOD ALL UNPAVED AREAS.
- D-4. THE CITY DOES NOT BELIEVE ASBESTOS IS PRESENT IN THE BUILDING. PER EPC REQUIREMENTS, CONTRACTOR WILL BE REQUIRED TO PROCURE A THIRD PARTY ASBESTOS SURVEY FROM A LICENSED ASBESTOS CONSULTANT. DEMOLITION OF PUMP STATION BUILDING CANNOT BEGIN UNTIL (3) WEEKS AFTER THE ASBESTOS SURVEY IS SUBMITTED TO THE ENGINEER. THE CITY WILL FURNISH EPC WITH THE REQUIRED NOTIFICATION. IF THE SURVEY DISCOVERS THE PRESENCE OF ASBESTOS, THE CITY WILL UTILIZE CONTINGENCY FUNDS FOR THE ASBESTOS REMOVAL IN ACCORDANCE WITH EPC STANDARDS.
- THE CITY DOES NOT BELIEVE LEAD PAINT IS PRESENT IN THE BUILDING. PER EPC REQUIREMENTS, CONTRACTOR WILL BE REQUIRED TO PROCURE A THIRD PARTY LEAD PAINT SURVEY FROM A CERTIFIED LEAD PAINT INSPECTION CONSULTANT. DEMOLITION OF PUMP STATION BUILDING CANNOT BEGIN UNTIL (3) WEEKS AFTER THE LEAD PAINT SURVEY IS SUBMITTED TO THE ENGINEER. THE CITY WILL FURNISH EPC WITH THE REQUIRED NOTIFICATION. IF THE SURVEY DISCOVERS THE PRESENCE OF LEAD PAINT, THE CITY WILL UTILIZE CONTINGENCY FUNDS FOR THE LEAD PAINT REMOVAL IN

GENERAL NOTES

- G-1. CONTRACTOR SHALL COORDINATE ALL CONSTRUCTION ACTIVITIES WITH THE CONTRACT ADMINISTRATION DEPARTMENT, WASTEWATER PERSONNEL AND PUMPING STATION OPERATIONS.
- G-2. CONTRACTOR IS RESPONSIBLE FOR OBTAINING ALL NECESSARY RIGHT-OF-WAY PERMITS FOR THE PUMPING STATION WORK.
- G-3. THE CITY WILL OBTAIN ALL NECESSARY BUILDING PERMITS AND FDEP WASTEWATER PERMITS
- G-4. CONTRACTOR SHALL CALL SUNSHINE (1-800-432-4770) AT LEAST 48 HOURS PRIOR TO ANY CONSTRUCTION ACTIVITY.
- G-5. NORMAL WORKING HOURS SHALL BE WEEKDAYS FROM 7:30 AM TO 4:00 PM UNLESS OTHERWISE APPROVED BY THE ENGINEER.
- G-6. TWO NEW PUMPS SHALL BE SUPPLIED FOR THIS PROJECT. PROPOSED PUMPS ARE FLYGT, MODEL NP-3102.185, 4-INCH, 5 HP, WITH 172mm IMPELLERS. PUMPS SHALL BE SUPPLIED WITH FLYGT MIX-FLUSH VALVES. ALL PROPOSED PUMP BASES SHALL BE 4-INCH DIAMETER DISCHARGE ELBOWS. PUMPS SHALL BE RATED FOR 280 GPM AT 32 FT TDH. THIS EQUIPMENT IS A STANDARDIZED ITEM AT THIS FACILITY AND NO "OR EQUAL" SUBMITTALS WILL BE CONSIDERED.
- G-7. CONTRACTOR SHALL VERIFY QUANTITIES OF ALL NECESSARY PIPES, REDUCERS, FITTINGS, SUPPORTS, AND ANY MISCELLANEOUS BRACKETS.
- G-8. DIMENSIONS SHOWN ARE NOT NECESSARILY ACCURATE TO THE DEGREE REQUIRED FOR FABRICATION. EXISTING DIMENSIONS AND VIEWS ARE SHOWN BASED ON THE BEST INFORMATION AVAILABLE. CONTRACTOR SHALL FIELD VERIFY ALL PERTINENT DIMENSIONS AND REFLECT THEM ON DETAILED SHOP DRAWINGS FOR APPROVAL BEFORE ANY FABRICATION.
- G-9. SHOP DRAWINGS SHALL BE SUBMITTED AND APPROVED BY THE CITY FOR ALL PROPOSED ITEMS. ALL SUBMITTALS AND SHOP DRAWINGS SHALL BE ORIGINALS OR HIGH QUALITY COPIES (CLEARLY LEGIBLE). NO FAXED SHEETS OR POOR QUALITY COPIES WILL BE ACCEPTED FOR SUBMITTAL REVIEW
- G-10. PUMP DISCHARGE PIPING IN WET WELL SHALL BE 6-INCH DIAMETER HDPE, SDR-11, GREEN STRIPE, DIPS-OD, HDPE JOINTS SHALL BE FLANGED WITH 316 SS BACK UP RINGS.
- G-11. PLUG VALVES SHALL BE DEZURIK, PEF 100% PORT, ECCENTRIC PLUG VALVES OR APPROVED EQUAL. ALL ABOVE GROUND PLUG VALVES SHALL BE PROVIDED WITH 2" NUTS AND NO HANDWHEELS
- G-12. CHECK VALVES SHALL BE APCO RUBBER FLAPPER SWING CHECK VALVES, SERIES 100. THIS EQUIPMENT IS A STANDARDIZED ITEM AT THIS FACILITY AND NO "OR EQUAL" SUBMITTALS WILL BE CONSIDERED.
- G-13. ALL HARDWARE, UNLESS OTHERWISE NOTED, SHALL BE TYPE 316 STAINLESS STEEL.

1 06/26/15

- G-14. PIPE SUPPORTS SHALL BE CONSTRUCTED AS SHOWN IN THE PIPE SUPPORT DETAIL
- G-15. ALL CEMENTITIOUS CONCRETE AND GROUT, UNLESS OTHERWISE NOTED, SHALL BE CLASS "B", 4000 PSI COMPRESSIVE STRENGTH AT 28 DAYS. ALL REINFORCING STEEL SHALL BE GRADE 60.
- G-16. OSHA STANDARD SAFETY EQUIPMENT SUCH AS SAFETY HARNESSES, GAS MONITORS, LOWER EXPLOSIVE LIMIT (LEL) DETECTORS, BREATHING APPARATUS, ETC. SHALL BE UTILIZED WHERE THE WORK DICTATES THEIR USE.
- G-17. ALL METAL PIPE, FITTINGS, VALVES, ETC. SHALL RECEIVE:
 - 1) SHOP COAT ONE COAT, 4-6 MILS (DRY) TNEMEC N140-1211 EPOXY PRIMER.
 - 2) FIELD COAT ONE COAT, 5-7 MILS (DRY) TNEMEC SERIES 446 PERMA-SHIELD MCU
 - 3) FIELD COAT
 - A) ABOVE GRADE: ONE COAT, 4-6 MILS (DRY) TNEMEC 1074U ENDURASHIELD (WITH FACTORY ADDED UV BLOCKER)
 - B) BELOW GRADE : ONE COAT, 5-7 MILS (DRY) TNEMEC SERIES 446 PERMA-SHIELD MCU
- G-18. BACKFILL (NO CLAY OR CLAYEY MATERIAL) SHALL BE COMPACTED IN 6-INCH LAYERS (MAX.) TO 98% MAXIMUM DRY DENSITY OF MODIFIED PROCTOR IN CONFORMANCE WITH AASHTO T-180. METHOD A.

B086-052

- G-21. ALL CONCRETE PAVEMENT, UNLESS OTHERWISE NOTED, SHALL BE MIN 6" THICK CONCRETE WITH 4X4 W6XW6 WWF STEEL REINFORCEMENT. CONCRETE SHALL BE CONSTRUCTED ON COMPACTED SUBBASE (MINIMUM 98% MODIFIED PROCTOR) WITH 1.5" DEEP CONTROL JOINTS SAWCUT @ 15' MAX, CUT WITHIN 12 HRS OF CONCRETE PLACEMENT.
- G-22. CONTRACTOR TO SUBMIT METHOD FOR 100% WATERTIGHT SEALING AT PIPE PENETRATIONS THROUGH STRUCTURES. PROPOSED LINK SEAL OR APPROVED EQUAL
- G-23. CONTRACTOR SHALL PROVIDE A REDUCED PRESSURE BACKFLOW-PREVENTION DEVICE IN WATER SERVICE LINE, AS SHOWN IN DETAILS, AT A PLACE TO BE SPECIFIED DURING CONSTRUCTION. BACKFLOW PREVENTION DEVICE SHALL BE 1" WILKINS, MODEL
- G-24. ALUMINUM ACCESS COVERS SHALL BE DESIGNED FOR A PEDESTRIAN LIVE LOADING OF 300 PSF WITH 316 STAINLESS STEEL HARDWARE, HINGES AND AUTOMATIC HOLD-OPEN ARM AS MANUFACTURED BY US FOUNDRY AND MANUFACTURING CORPORATION OR APPROVED EQUAL. THE PUMP ACCESS COVER SHALL BE A DOUBLE DOOR ARRANGEMENT WITH AN ANGLE FRAME FOR AN OVERALL OPENING OF 5 FT BY 3 FT. THE ACCESS DOOR SHALL ALSO BE EQUIPPED WITH A FLUSH LIFTING HANDLE, TAMPERPROOF FASTENERS AND EXPOSED PADLOCK STAPLES.
- G-25. THE ACCESS COVER SHALL CLOSE FLUSH WITH THE FRAME. ALL ALUMINUM SURFACES THAT CONTACT CONCRETE SHALL BE COATED WITH TWO COATS OF COAL TAR EPOXY OR BITUMINOUS COATING OR EQUAL. THE CONTRACTOR SHALL SUBMIT SHOP DRAWINGS DETAILING THE INSTALLATION AND CONFIGURATION OF THE ACCESS COVERS.
- 1 G-26. PROPOSED PRECAST WET WELL SHALL BE CONSTRUCTED IN ACCORDANCE WITH ASTM C-76, CLASS II WALL B. MINIMUM STEEL REINFORCEMENT SHALL BE INNER CAGE .57 IN^2/FT AND OUTER CAGE .34 IN^2/FT. (SEE SPECIFICATIONS)
 - G-27. ALL DIP PIPE AND FITTING SHALL BE CLASS 53 WITH PROTECTO 401 INTERIOR COATING.
 - G-28. PVC GRAVITY PIPE AND FITTINGS AND PVC FM PIPE AND FITTINGS SHALL BE C-900 (DR-18).
 - G-29. IT IS THE RESPONSIBILITY OF THE CONTRACTOR TO PROTECT ALL TREES WITHIN THE VICINITY OF THE PROPOSED CONSTRUCTION IN ACCORDANCE WITH CHAPTER 13 OF THE CITY OF TAMPA CODE. PRUNING OF BRANCHES IS NOT AUTHORIZED WITHOUT PRIOR APPROVAL FROM THE CITY OF TAMPA PLANNING AND DEVELOPMENT DEPARTMENT, NATURAL RESOURCE SECTION, AND SHALL BE COMPLETED BY A CERTIFIED ARBORIST. EXCAVATION WITHIN THE PROTECTIVE RADIUS OF TREES WILL REQUIRE ROOT PRUNING WITH THE APPROPRIATE EQUIPMENT TO ASSURE ROOTS ARE SEVERED CLEAN AT THE APPROVED RADIUS. FOR QUESTIONS REGARDING THESE REQUIREMENTS, PLEASE CONTACT THE PLANNING AND DEVELOPMENT DEPARTMENT, NATURAL RESOURCE SECTION AT 274-3100, OPTION 4, OR 1400 N. BOULEVARD, TAMPA, FLORIDA 33607.
 - G-30. CONTRACTOR SHALL RESTORE ALL LANDSCAPING, SODDING, SPRINKLER SYSTEM PIPING, PAVEMENT AND FENCING THAT MAY HAVE BEEN DAMAGED DURING CONSTRUCTION TO ITS ORIGINAL CONDITION OR BETTER.
 - G-31. THE PROPOSED CURED IN PLACE PIPE LINER SHALL BE FOR THE 10" DIA. INFLUENT PIPE WITH A 7.5 MM THICKNESS AND INSTALLED IN ACCORDANCE WITH THE PLANS AND SPECIFICATIONS.

BYPASS PUMPING NOTES

- B-1. SEWER SERVICE TO CUSTOMERS SHALL NOT BE DISRUPTED DURING CONSTRUCTION. CONTRACTOR SHALL SUBMIT DETAILED PROPOSAL FOR BYPASS PUMPING STRATEGY.
- B-2. BYPASS PUMPS SHALL BE CAPABLE OF 280 GPM. THE BYPASS PUMPS SHALL BE OF THE SELF PRIMING QUIET FLOW TYPE PUMPS. THE PUMPS SHALL SUCTION FROM A MIN. 8" PIPE CORED INTO THE SIDE OF THE MANHOLE IN MELROSE AVE. (SEE DETAIL, SHEET 11) AND DISCHARGE INTO THE EX. 6"
- B-3. BYPASS PUMPS NOISE SHALL STRICTLY COMPLY TO ALL LOCAL REGULATIONS AND ORDINANCES COVERING NOISE CONTROL THIS MAY REQUIRE CONSTRUCTING SOUND ATTENUATING ENCLOSURE AROUND PUMPS AND UTILIZATION OF ELECTRIC PUMP MOTORS MAY BE NECESSARY TO MEET THESE

/1\ B-4. NOTE DELETED

B-5. IN ORDER TO MINIMIZE BYPASS PUMPING DURATION, CONTRACTOR SHALL HAVE ALL PROPOSED MATERIALS AND EQUIPMENT ON-SITE BEFORE PLACING PUMPING STATION ON BYPASS.

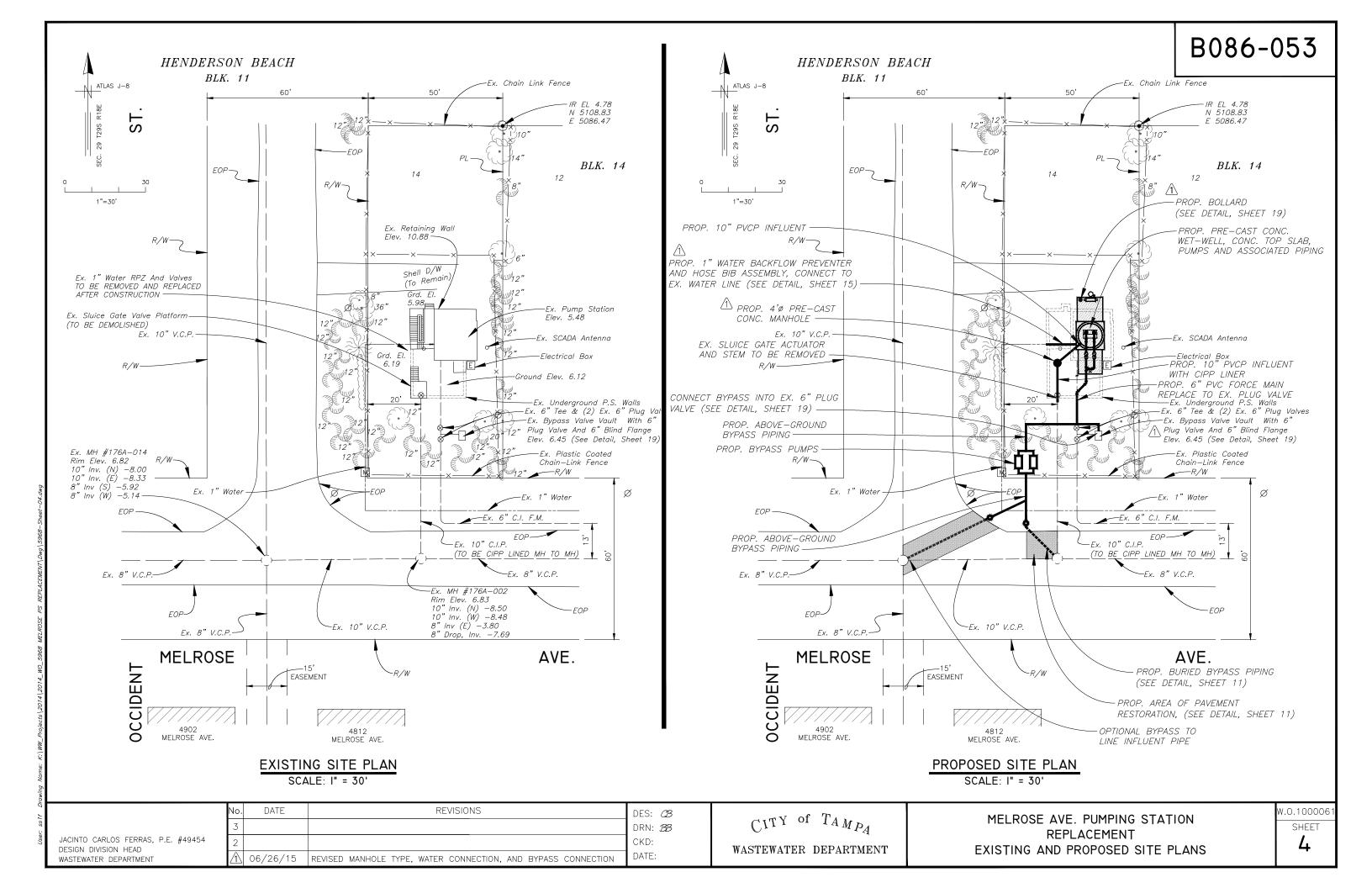
DATE REVISIONS DES: $\mathcal{C}\mathcal{B}$ DRN: CKD: DATE:

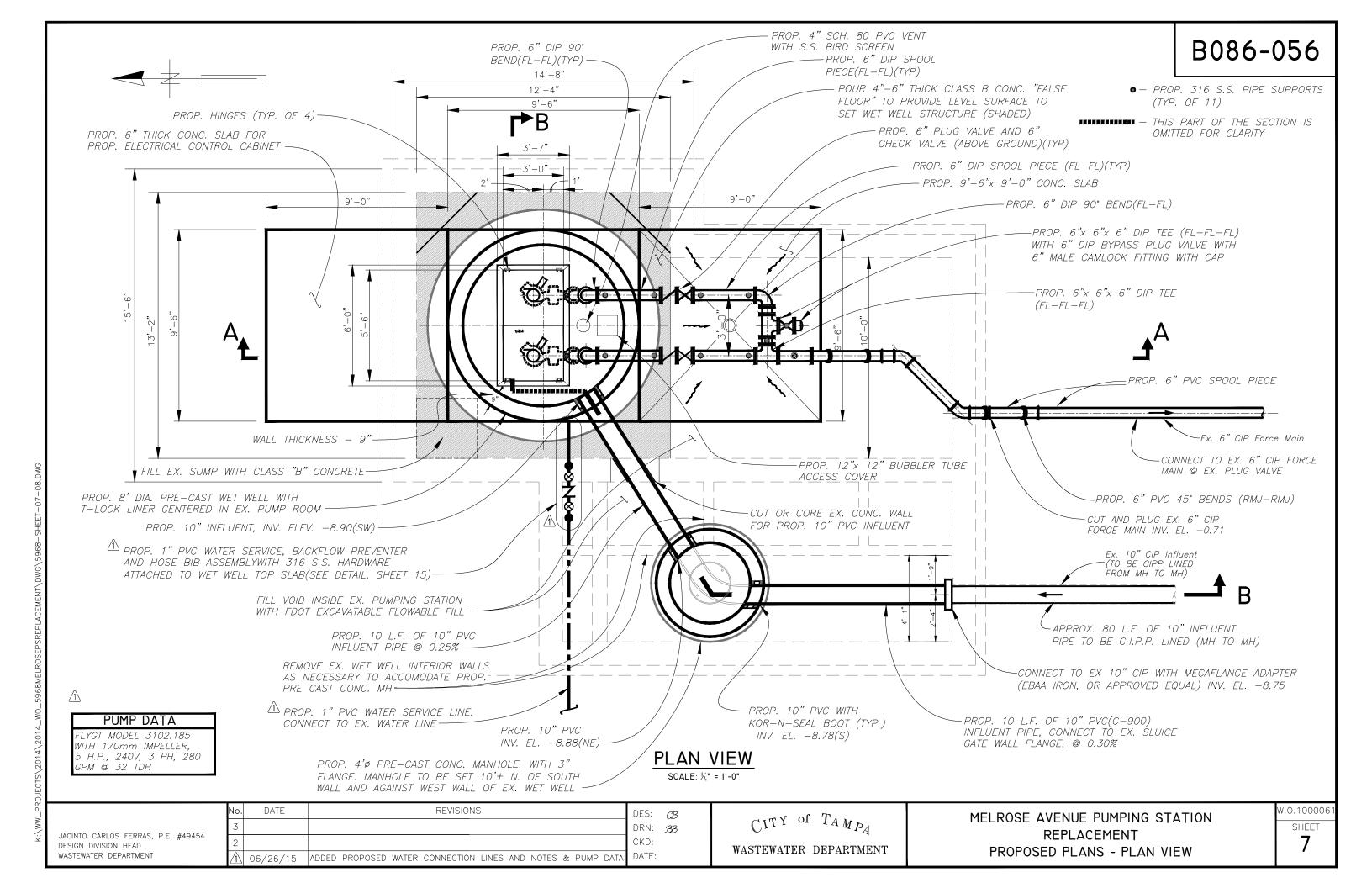
ADDED NOTE D-5, REVISED NOTES D-1, G-26, G-29 & B-4

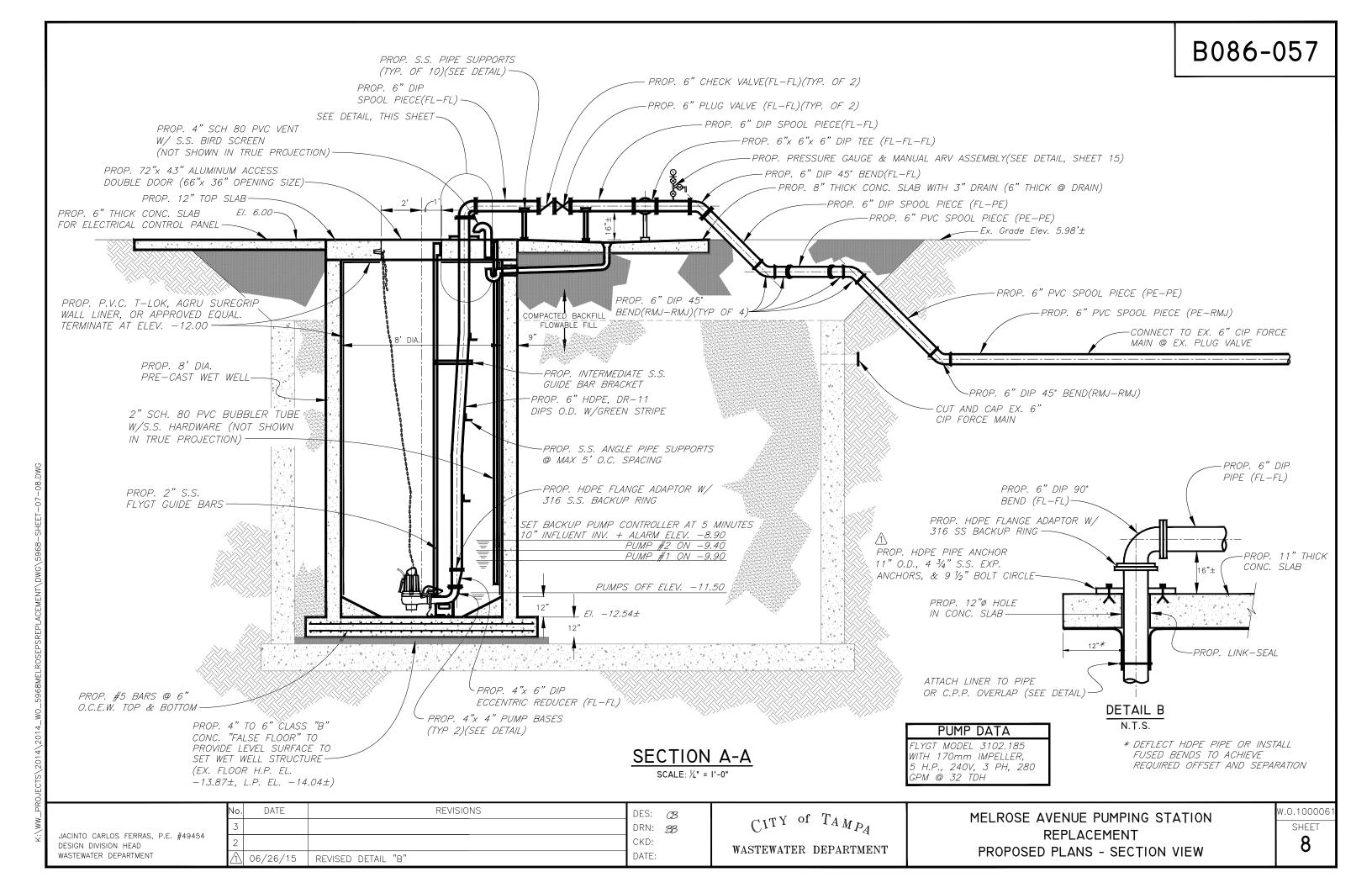
CITY of TAMPA WASTEWATER DEPARTMENT MELROSE AVENUE PUMPING STATION REPLACEMENT GENERAL NOTES, DEMOLITION NOTES AND CONSTRUCTION SEQUENCE

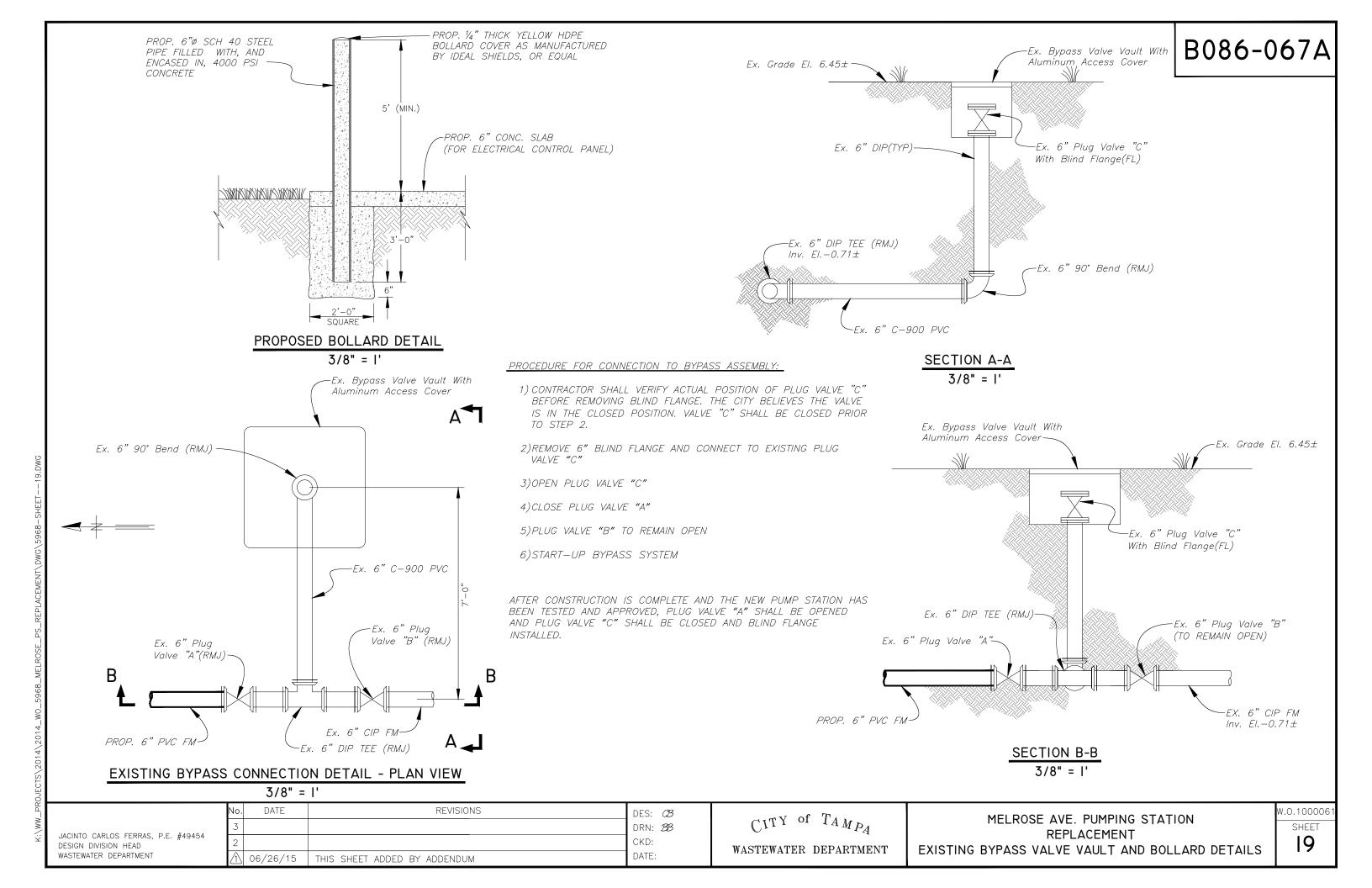
1.0.10000 SHEET

JACINTO CARLOS FERRAS, P.E. #49454 DESIGN DIVISION HEAD WASTEWATER DEPARTMENT









E-Mail to Register as a Plan Holder and E-Mail All Questions to; ContractAdministration@tampagov.net

Sign-In Sheet Please Print City of Tampa, Contract Administration Department

Name

Organization

F-Mail OR Phone

_	Sign-In Sheet Please Print		City of Tampa, Contract Administration Department
	Name	Organization	E-Mail OR Phone
1	Jody Gray	Tampa Contract Administration Dept.	jody.gray@tampagov.net
2	ALXXXIIIE	72TD CONSTRUCTION	BIDSCRADE STRUCTION. COM
3	Leigh Vons	11	1,
4	JOHNEY GRANGER	GRANGER MAINT, + CONST.	.813-478-4826
5	John Babaka	Manstee Electric Inc	(SLBE) John eteliable electricusa com
6	Brad Verdergrath	Advanced Every 190/	Jami 813-610-1963
7	PAIRI STRING	MECH (ND SER	813 747 7868
8	CHRIS BARICTT	CHARTON-SWITH	ESTIMATIOGTAMPACOLOHARJONSMITH, CON
9	Bryan Llook	Klook Contracting Inc	Blooted hotma, 1. con
10	Balph to Philbrook	Raple A Philbrook # CLC	philbrooksuc@aol.com
11	Nick Collsid	COT CA	813-267-8211
12	Garrett Goldbury	TLU Diversione	840 Johny @ Thedivion
13	Jon Secont	Second Contracting	Tsecond everity, not
14	KICK COCO	SECORD	
15⁄	Loshada Gren	C.o.T	las hondagre en on temperanino
16	Cassidy Barrett	COT WN Design	Cassidy Barrett D Jampa gov ret
17	ROMAIN KORCHAL	C.O.T WW DESILW	ROMAN, KORCHAKOTAMPA GOU, NET
18	Rick Morriss	COT/(AD	- Constitution of the Cons
19		/	
20			
21			
22			
23			
24			
25			
26			
27			
29			
30			
31		,	
32			
33			
34			
35			
36			
30			